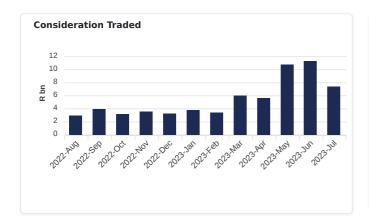
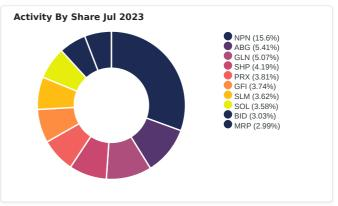
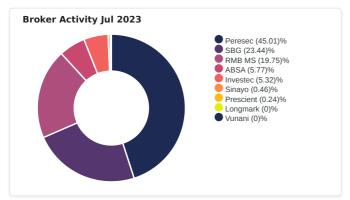


MARKET ACTIVITY OVERVIEW

➤ July 2023







Broker Activity Breakdown				
Broker Name	Aggressive	Passive		
ABSA Capital Securities	7%	5%		
Investec Markets	11%	0%		
Longmark Securities	0%	0%		
Peresec Prime Brokers	7%	83%		
Prescient Securities	0%	0%		
RMB Morgan Stanley	34%	6%		
SBG Securities	40%	6%		
Sinayo Securities	1%	0%		
Vunani Securities	0%	0%		
Total	100%	100%		

rade Date	Security	Market Share (%)
2023-07-18	SLM	35.2%
2023-07-28	GLN	33.9%
2023-07-10	NED	24%
2023-07-06	DSY	23.2%
2023-07-19	SLM	20.7%
2023-07-20	BVT	18.8%
2023-07-25	MNP	18.5%
2023-07-24	INP	17.6%
2023-07-19	BID	17.4%
2023-07-21	SLM	17.4%

Top 10 Cross-Market Value Market Share - Other			
Trade Date	Security	Market Share (%)	
2023-07-07	ETFSAP	99.4%	
2023-07-25	ETFUSD	92.1%	
2023-07-26	ETFWLD	92.1%	
2023-07-06	ETFUSD	83%	
2023-07-03	FTA	82.7%	
2023-07-27	CML	78.5%	
2023-07-14	ETFSAP	75.8%	
2023-07-03	IVT	75.6%	
2023-07-24	MTA	72.5%	
2023-07-03	SUR	72.4%	



^{*} Cross-Market Value Share is of total continuous trade. Continuous trade is on-market trade and excludes auctions, report only trades and the JSE's complex order suite trades.

